## Data sheet

Contact module with 1 contact element, 1 NC, screw terminal, for front plate mounting



Product brand name	SIRIUS ACT
Product designation	Contact module
Product type designation	3SU1

General technical data	
Product function	
<ul><li>positive opening</li></ul>	Yes
Insulation voltage	
• rated value	500 V
Degree of pollution	3
Type of voltage	
<ul> <li>of the operating voltage</li> </ul>	AC/DC
<ul> <li>of the input voltage</li> </ul>	AC/DC
Surge voltage resistance rated value	6 kV
Protection class IP	
<ul> <li>of the enclosure</li> </ul>	IP40
of the terminal	IP20
Shock resistance	
• acc. to IEC 60068-2-27	Sinusoidal half-wave 50 g / 11 ms
• for railway applications acc. to DIN EN 61373	Category 1, Class B

Operating frequency maximum	3 600 1/h
Mechanical service life (switching cycles)	
● typical	10 000 000
Electrical endurance (switching cycles)	
• typical	10 000 000
Thermal current	10 A
Reference code acc. to DIN EN 81346-2	S
Reference code acc. to DIN EN 61346-2	S
Continuous current of the C characteristic MCB	10 A
Operating voltage	
● at AC	
— at 50 Hz rated value	5 500 V
— at 60 Hz rated value	5 500 V
• at DC	
— rated value	5 500 V

Power Electronics	
Contact reliability	One maloperation per 100 million (17 V, 5 mA), one maloperation
	per 10 million (5 V, 1 mA)

Auxiliary circuit	
Design of the contact of auxiliary contacts	Silver alloy
Number of NC contacts for auxiliary contacts	1
<ul><li>lagging switching</li></ul>	0
Number of NO contacts for auxiliary contacts	0
leading contact	0
Number of CO contacts	
• for auxiliary contacts	0
Operating current at AC-12	
• at 24 V rated value	10 A
• at 48 V rated value	10 A
• at 110 V rated value	10 A
• at 230 V rated value	8 A
• at 400 V rated value	8 A
Operating current at AC-15	
• at 24 V rated value	6 A
• at 48 V rated value	6 A
• at 110 V rated value	6 A
• at 230 V rated value	6 A
• at 400 V rated value	3 A
• at 500 V rated value	1.4 A
Operating current at DC-12	
• at 24 V rated value	10 A

• at 48 V rated value	5 A
• at 110 V rated value	2.5 A
• at 230 V rated value	1 A
• at 400 V rated value	0.3 A
• at 500 V rated value	0.3 A
Operating current at DC-13	
• at 24 V rated value	3 A
• at 48 V rated value	1.5 A
• at 110 V rated value	0.7 A
• at 230 V rated value	0.3 A
• at 400 V rated value	0.1 A
• at 500 V rated value	0.1 A

Connections/Terminals	
Type of electrical connection	screw-type terminals
Type of connectable conductor cross-sections	
<ul> <li>solid with core end processing</li> </ul>	2x (0.5 0.75 mm²)
<ul> <li>solid without core end processing</li> </ul>	2x (1.0 1.5 mm²)
<ul> <li>finely stranded with core end processing</li> </ul>	2x (0.5 1.5 mm²)
<ul> <li>finely stranded without core end processing</li> </ul>	2x (1,0 1,5 mm²)
<ul> <li>at AWG conductors</li> </ul>	2x (18 14)
Tightening torque	
<ul> <li>with screw-type terminals</li> </ul>	0.8 0.9 N·m

Ambient conditions	
Ambient temperature	
<ul><li>during operation</li></ul>	-25 +70 °C
during storage	-40 +80 °C
Environmental category during operation acc. to IEC 60721	3M6, 3S2, 3B2, 3C3 (without salt spray), 3K6 (with relative humidity of 10 95%, no condensation in operation permitted)

Installation/ mounting/ dimensions	
<ul> <li>Mounting type of modules and accessories</li> </ul>	Front plate mounting
(height)	33.2 mm
Width	9.8 mm
Depth	27.7 mm

## Certificates/approvals

## **General Product Approval**









KC



Declaration of	f Conformity
----------------	--------------

Test Certific-

Marine / Shipping

ates



Miscellaneous

Type Test Certificates/Test Report







Marine / Shipping

other

Confirmation







## Further information

Information- and Downloadcenter (Catalogs, Brochures,...)

http://www.siemens.com/industrial-controls/catalogs

Industry Mall (Online ordering system)

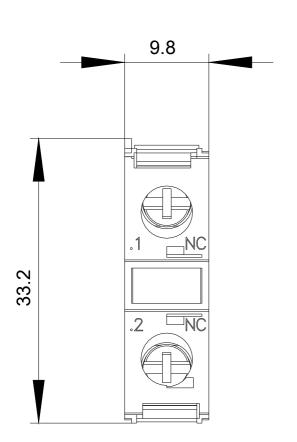
https://mall.industry.siemens.com/mall/en/en/Catalog/product?mlfb=3SU1400-1AA10-1CA0

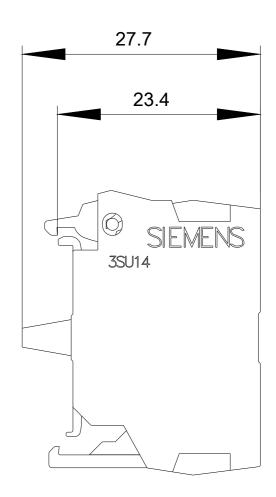
Cax online generator

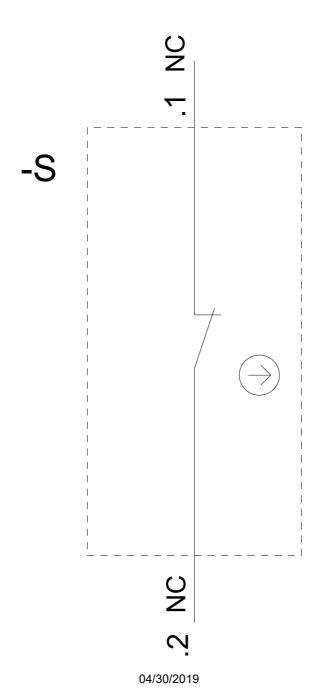
http://support.automation.siemens.com/WW/CAXorder/default.aspx?lang=en&mlfb=3SU1400-1AA10-1CA0

Service&Support (Manuals, Certificates, Characteristics, FAQs,...) https://support.industry.siemens.com/cs/ww/en/ps/3SU1400-1AA10-1CA0

Image database (product images, 2D dimension drawings, 3D models, device circuit diagrams, EPLAN macros, ...) <a href="http://www.automation.siemens.com/bilddb/cax\_de.aspx?mlfb=3SU1400-1AA10-1CA0&lang=en">http://www.automation.siemens.com/bilddb/cax\_de.aspx?mlfb=3SU1400-1AA10-1CA0&lang=en</a>







last modified: